Capturing the Essence of Japan: A Comprehensive Guide to Photo Sketching

Japan, with its rich cultural heritage and awe-inspiring landscapes, offers a treasure trove of inspiration for artists. Photo sketching, a technique that combines photography and sketching, allows you to capture the essence of this enchanting country in a uniquely personal way. This guide will provide you with everything you need to know to embark on a photo sketching adventure in Japan.




Photo sketch in Japan vol.1: Senso-ji Temple, Asakusa

Tokyo by Sean Glennon

★ ★ ★ ★ 4.6 out of 5
Language : English
File size : 8563 KB
Lending : Enabled
Screen Reader : Supported
Print length : 30 pages



Techniques and Tips for Photo Sketching in Japan

Mastering the art of photo sketching in Japan requires a combination of technical skill and creative vision. Here are some essential techniques and tips to help you get started:

 Choose the right camera and lens: A good camera with a wide-angle lens is ideal for capturing the grandeur of Japanese temples and the intricacies of traditional houses.

- Shoot in RAW format: This allows you to retain the maximum amount of detail in your photos, giving you more flexibility for editing and sketching later on.
- Pay attention to composition: Think about how you want to arrange the elements in your sketch. Consider the rule of thirds and use leading lines to draw the viewer's eye.
- Use natural light: The soft, diffused light of dawn and dusk can create beautiful and atmospheric sketches.
- Experiment with different sketching materials: Pens, pencils, and brushes can all be used to create different effects. Choose the materials that best suit your style and the desired outcome.

Destinations for Photo Sketching in Japan

Japan is a vast and diverse country, offering a wide range of locations to inspire your photo sketching. Here are a few must-visit destinations:

- Tokyo: The bustling metropolis of Tokyo offers a vibrant blend of modern architecture and traditional landmarks. Sketch the iconic Tokyo Skytree, the serene Senso-ji Temple, or the lively streets of Shinjuku.
- Kyoto: Known as the "City of a Thousand Temples," Kyoto is steeped in history and culture. Capture the beauty of Kiyomizu-dera Temple, stroll through the bamboo groves of Arashiyama, or visit the picturesque Gion district.
- Nara: Home to the famous Todai-ji Temple, Nara is a treasure trove of ancient grandeur. Sketch the imposing Buddha statue in the temple's main hall, explore the tranquil Nara Park, or visit the Kasuga Taisha Shrine with its vibrant lanterns.

Capturing the Essence of Japanese Culture in Your Sketches

Photo sketching in Japan is not just about capturing the physical beauty of the country. It's also about capturing the essence of its unique culture and traditions. Here are some tips to help you incorporate Japanese elements into your sketches:

- Use traditional Japanese ink and brushes: Sumi ink and fude brushes provide a distinctively Japanese look and feel to your sketches.
- Incorporate calligraphy: Japanese calligraphy is an art form in itself.
 Try adding a few characters or phrases to your sketches to add a touch of authenticity.
- Sketch traditional Japanese architecture: The intricate designs and curved roofs of temples and houses add a sense of place and culture to your sketches.
- Capture the details of everyday life: Sketch Japanese people in their daily routines, wearing traditional clothing, or interacting with their environment.

Photo sketching in Japan is a rewarding and transformative experience. By combining the technical aspects of photography with the creative expression of sketching, you can capture the beauty, culture, and essence of this extraordinary country in a truly personal way. Embrace the techniques, explore the destinations, and incorporate Japanese elements into your sketches to create beautiful and meaningful works of art that will preserve your precious travel memories forever.




Photo sketch in Japan vol.1: Senso-ji Temple, Asakusa

Tokyo by Sean Glennon

★ ★ ★ ★ 4.6 out of 5
Language : English
File size : 8563 KB
Lending : Enabled
Screen Reader : Supported

: 30 pages


Print length





Basics Beginner Guide To Stage Sound

Start with a good source. The quality of your sound will be limited by the quality of your source material. Make sure that your microphones are placed correctly and...



Kiwi in the Realm of Ra: Exploring the Mystical Kiwi Fruit

Origins and Domestication The kiwi, a delectable fruit with an enigmatic history, traces its origins to the verdant valleys of China. Known as "yang tao" in...