
Principal Guide to Literacy Instruction Tools: Empowering Educators for Effective Literacy Teaching

Literacy is the foundation of academic success and lifelong learning. As principals, we have a crucial role in ensuring that our educators have access to the best possible literacy instruction tools to support student learning.

This guide will provide principals with a comprehensive overview of literacy instruction tools, including their benefits, features, and how to implement them effectively. We will also explore the role of principals in supporting literacy instruction and creating a culture of literacy in their schools.



A Principal's Guide to Literacy Instruction (Tools for Teaching Literacy) by Carol S. Beers

★ ★ ★ ★ 5 out of 5

Language : English

File size : 3472 KB

Text-to-Speech : Enabled

Screen Reader : Supported

Word Wise : Enabled

Print length : 193 pages



Types of Literacy Instruction Tools

There are various types of literacy instruction tools available, each with its unique strengths and applications. Some of the most common types

include:

- Phonics and Decoding Tools: These tools help students develop the skills necessary to decode words, including letter-sound relationships, blending, and segmenting.
- Vocabulary Development Tools: These tools help students expand their vocabulary and increase their understanding of words.
- Reading Comprehension Tools: These tools help students make meaning of text by teaching comprehension strategies such as predicting, questioning, and summarizing.
- Writing Tools: These tools support students in developing their writing skills, including composing, editing, and revising their work.
- Assessment Tools: These tools help teachers track student progress and identify areas where additional support is needed.

Benefits of Using Literacy Instruction Tools

Literacy instruction tools offer numerous benefits for educators and students alike:

- Increased Student Engagement: Engaging and interactive tools make learning more enjoyable for students, fostering a positive attitude towards literacy.
- Differentiated Instruction: Tools allow teachers to customize instruction based on students' individual needs and learning styles.
- Improved Student Outcomes: Research has demonstrated that the use of high-quality literacy instruction tools leads to improved student

outcomes in reading and writing.

- Time-Saving for Teachers: By automating tasks such as assessments and providing ready-made resources, tools free up teachers to focus on providing direct instruction to students.
- Data-Driven Decision-Making: Assessment tools provide valuable data that teachers can use to monitor student progress and make informed instructional decisions.

Features to Consider When Choosing Literacy Instruction Tools

When selecting literacy instruction tools, it is crucial to consider the following features:

- Alignment with Curriculum Standards: Choose tools aligned with the specific curriculum standards and objectives for your grade level and subject.
- Evidence-Based Practices: Prioritize tools supported by research and proven to be effective in promoting literacy development.
- Ease of Use: Consider the user-friendliness of the tool for both educators and students. Ensure that the interface is intuitive and accessible.
- Cost-Effectiveness: Research the costs associated with the tool, including subscription fees, training, and ongoing support.
- Technical Support: Make sure the vendor provides adequate technical support to resolve any issues or questions that may arise.

Implementing Literacy Instruction Tools Effectively

Effective implementation of literacy instruction tools requires a multifaceted approach:

- Professional Development: Provide professional development opportunities for educators to explore and learn how to use the tools effectively in their classrooms.
- Integration into Curriculum: Planfully integrate the tools into daily instruction, ensuring that they support and enhance the existing curriculum.
- Monitoring and Evaluation: Regularly monitor the use of tools and evaluate their impact on student learning. Make adjustments as needed based on data and feedback.
- Collaboration: Encourage collaboration among educators to share best practices and provide support in using the tools.
- **Student Engagement:** Make sure students are actively engaged with the tools and find them enjoyable and motivating.

The Role of Principals in Supporting Literacy Instruction

Principals play a pivotal role in supporting literacy instruction in their schools:

- Vision and Leadership: Create a clear vision for literacy instruction and communicate the importance of literacy to the entire school community.
- Providing Resources: Ensure that educators have access to the necessary literacy instruction tools and materials.

- Professional Development: Provide professional development opportunities for educators to enhance their literacy instruction skills.
- Collaboration and Support: Foster collaboration among educators and provide support to those who may need assistance in using literacy instruction tools.
- Data-Driven Decision-Making: Use data from literacy instruction tools to make informed decisions about curriculum, instruction, and professional development.


Creating a Culture of Literacy in Schools


Creating a culture of literacy in schools involves fostering a love of reading and writing throughout the school community:

- Reading Time: Dedicate time for students to read independently and encourage them to explore a variety of texts.
- Classroom Libraries: Create well-stocked classroom libraries with diverse and engaging books that cater to students' interests.
- Author Visits and Writing Contests: Invite authors to visit the school and organize writing contests to inspire students.
- School-Wide Reading Initiatives: Implement school-wide reading initiatives, such as book clubs or read-a-thons, to promote reading enthusiasm.
- Celebration of Literacy: Recognize and celebrate student achievements in literacy, such as reading milestones or writing accomplishments.

Literacy instruction tools are essential resources for educators to empower students on their literacy journeys. By carefully selecting and implementing these tools, principals can create a dynamic and engaging learning environment that fosters a love of literacy and lays the foundation for lifelong success.

As principals, we have the responsibility to lead our schools towards literacy excellence. By providing the necessary resources, support, and inspiration, we can empower educators to deliver effective literacy instruction that transforms the lives of students.





A Principal's Guide to Literacy Instruction (Tools for Teaching Literacy) by Carol S. Beers

★★★★★ 5 out of 5
Language : English
File size : 3472 KB
Text-to-Speech : Enabled
Screen Reader : Supported

Word Wise : Enabled
Print length : 193 pages





Basics Beginner Guide To Stage Sound

Start with a good source. The quality of your sound will be limited by the quality of your source material. Make sure that your microphones are placed correctly and...



Kiwi in the Realm of Ra: Exploring the Mystical Kiwi Fruit

Origins and Domestication The kiwi, a delectable fruit with an enigmatic history, traces its origins to the verdant valleys of China. Known as "yang tao" in...